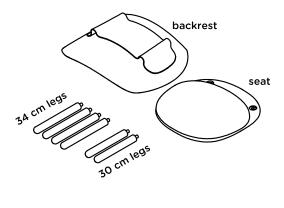
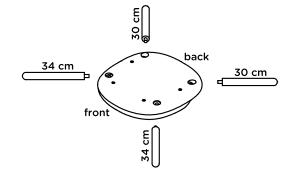
Naïve low chair

assembly instructions

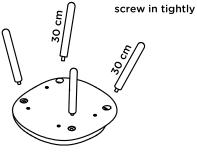


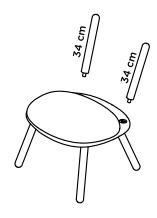


2 1

3 4








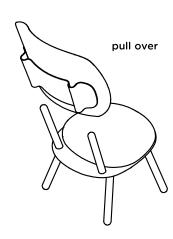
6

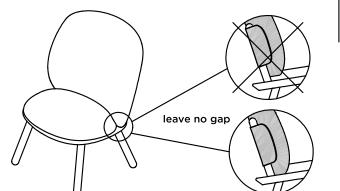
8

9

5







- Use 34 cm for the front legs and the backrest support. 30 cm for the back legs.
- Make sure to screw the legs in tightly. Loose legs may cause the chair to break.
- When mounting the backrest on the support poles, slide down the backrest all the way down until it snugly rests on the wooden base of the seat. Otherwise, the fabric of the backrest can be damaged.during use.

Naïve low chair design by etc.etc.

